

Lakeridge Parkway | Hanover County, Virginia



## 20,000 - 54,801 SF Warehouse/Distribution/Manufacturing Space

For more information, contact:

## **SCOTT DOUGLAS, SIOR**

Senior Vice President 804 697 3422 scott.douglas@thalhimer.com

### **GRAHAM STONEBURNER**

Senior Vice President 804 344 7159 graham.stoneburner@thalhimer.com Thalhimer Center 11100 W. Broad Street Glen Allen, VA 23060 www.thalhimer.com

Independently Owned and Operated / A Member of the Cushman & Wakefield Alliance

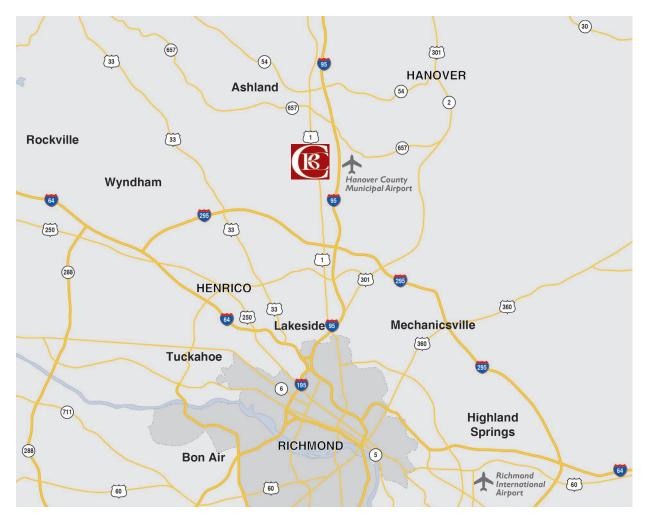


Lakeridge Parkway | Hanover County, Virginia

## **Property Features**

- 20,000 54,801 SF AVAILABLE
- Atlee/Elmont exit off I-95
- Class A distribution/flex facility
- 138' deep truck court
- · 9' store front glass

| Building Features |                          |
|-------------------|--------------------------|
| Total Available   | 20,000 - 54,801 SF       |
| Bays              | Approximately 50' x 180' |
| Loading           | Dock and drive-in        |
| Sprinkler         | ESFR (high capacity)     |
| Ceiling Height    | 24' clear                |



For more information, contact:

### **SCOTT DOUGLAS, SIOR**

Senior Vice President 804 697 3422 scott.douglas@thalhimer.com

#### **GRAHAM STONEBURNER**

Senior Vice President 804 344 7159 graham.stoneburner@thalhimer.com Thalhimer Center 11100 W. Broad Street Glen Allen, VA 23060 www.thalhimer.com



Lakeridge Parkway | Hanover County, Virginia

## To be Constructed | 54,800+ SF Office/Warehouse Structure

Rear Wall Panels: Clear Height: 24' Knock out panels for future dock levelers

(1) 5'-4" x 15' transom window per panel at **Building Dimensions:** Depth Approximately 180' rear wall, warehouse clerestory windows

Length Approximately 296'

Side Elevation: (3) 5' x 4'-6" knock out panels for future punched Floor Slab: 6" of compacted stone windows Concrete and EIFS detailing (consistent

> 8 mil poly vapor barrier with Crescent Business Center)

White Carlyle TPO (reduces utility costs) 4.000 PSI. 5" thick concrete with saw cut joints Roof.

Polyisocyanurate Rigid Insulation board, R = 20

Structural Bays: Typical column widths at increments of 40' front to back by 50' side by side Roof Access: One caged roof access ladder

Interior Riser Room: For fire suppression system riser, domestic water Front Elevation: Storefront entry alcoves (consistent with adjacent rise, alarm panel, house panel, and telephone

Crescent Building V)

Rear Loading Dock: Pre-engineered 9' x 10' overhead doors,24 gauge steel within a 12' x 14' knock-out panel for drive-in doors

6x6xW2.1xW2.1 welded wire fabric

One ramped drive-in 12' x 14' overhead doors at each

end

Personnel Doors: Galvanized steel stairs. Platforms covered by pre-

finished metal awnings

Lighting: LED warehouse lighting

boards Sprinkler: Wet ESFR rated sprinkler system

480/277, 3-phase, 4-wire high voltage to Building Electric:

Exterior: 8" concrete, architectural panels, poured on slab

For more information, contact:

SCOTT DOUGLAS, SIOR

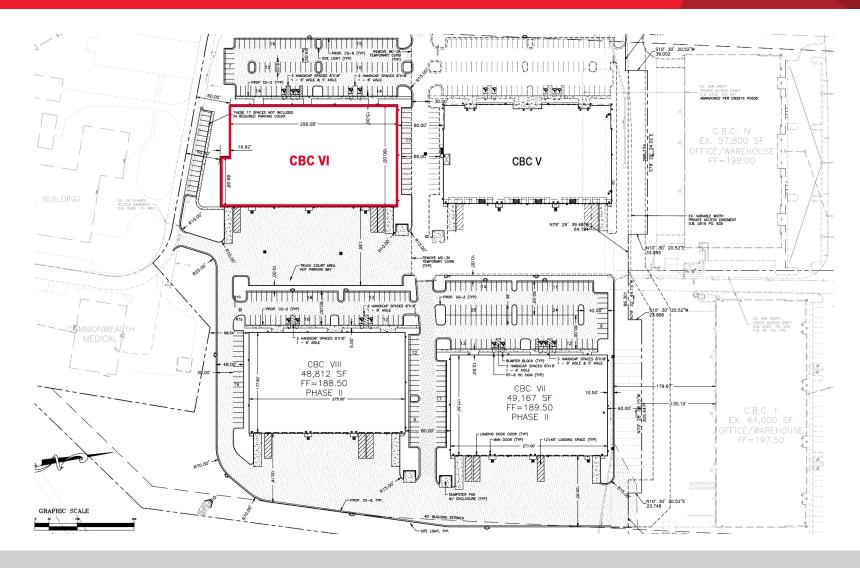
Senior Vice President 804 697 3422 scott.douglas@thalhimer.com **GRAHAM STONEBURNER** 

Senior Vice President 804 344 7159 graham.stoneburner@thalhimer.com

**Thalhimer Center** 11100 W. Broad Street Glen Allen. VA 23060 www.thalhimer.com



Lakeridge Parkway | Hanover County, Virginia



For more information, contact:

### **SCOTT DOUGLAS, SIOR**

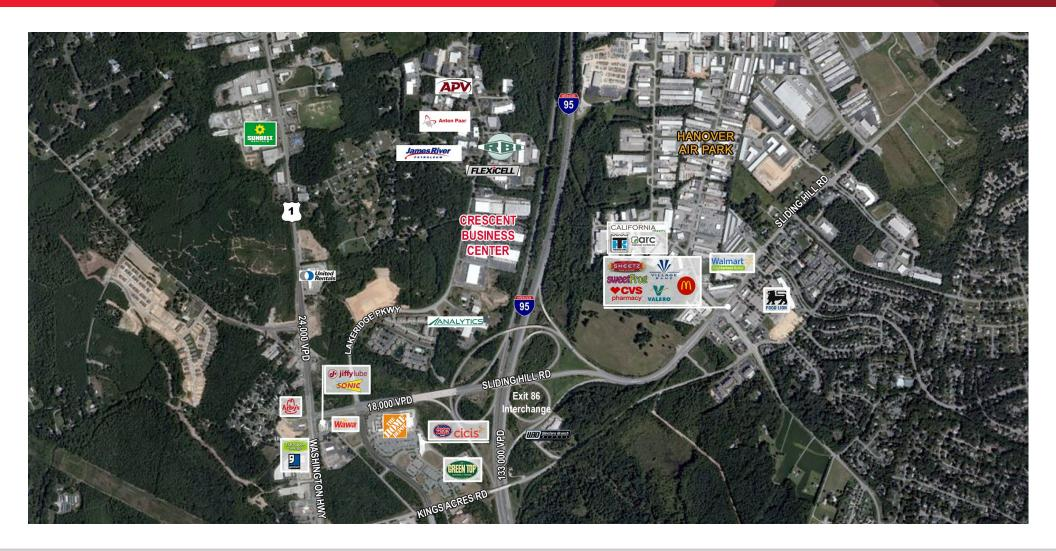
Senior Vice President 804 697 3422 scott.douglas@thalhimer.com

#### **GRAHAM STONEBURNER**

Senior Vice President 804 344 7159 graham.stoneburner@thalhimer.com Thalhimer Center 11100 W. Broad Street Glen Allen, VA 23060 www.thalhimer.com



Lakeridge Parkway | Hanover County, Virginia



For more information, contact:

## **SCOTT DOUGLAS, SIOR**

Senior Vice President 804 697 3422 scott.douglas@thalhimer.com

## **GRAHAM STONEBURNER**

Senior Vice President 804 344 7159 graham.stoneburner@thalhimer.com Thalhimer Center 11100 W. Broad Street Glen Allen, VA 23060 www.thalhimer.com